

802.11ac Wave 2

QUICK LOOK:

Designed to scale from small enterprises to K12 schools, the e410 and e600 feature an easy-to-install integrated bracket and is enterprise grade 802.11ac Wave 2.

e410 and e600 share a common industrial design for repeatable and predictable installation in any enterprise or business. Both access points (AP) can be managed by cnMaestro cloud, on-premises cnMaestro, a private datacenter or as a standalone AP.

	e410	e600
802.11 a/b/g/n/ac Wave 2	✓	✓
5 GHz / 2.4 GHz streams	2x2 / 2x2	4x4 / 2x2
Gigabit Ethernet	1	2







CLOUD-MANAGED ACCESS

cnMaestro™ provides end-to-end cloud Dashboard for Wi-Fi, Ethernet, and fixed wireless broadband:

- · Zero-touch onboarding
- Inventory tracking & monitoring
- Mass configuration & upgrade
- · Dashboard views with alarms
- Troubleshooting
- Hierarchical device organization

cnMaestro Essential cloud management is included at no additional cost. No setup fee, no license, and no recurring cost.

CONTROLLER-LESS ROAMING, POWERFUL SIMPLICITY

cnPilot™ e410 and e600 include controller-less distributed intelligence for seamless roaming and enhanced roaming for up to 1,000 devices. cnMaestro management provides end-to-end visibility and zero-touch provisioning across thousands of sites.

MONETIZE: VOUCHERS. SOCIAL LOGIN

A hotspot portal can be designed in the cloud and distributed to each site's access point with a single touch. Wi-Fi hotspot capabilities support splash page hosting, social login, temporary access vouchers, and multiple credit card payment gateways. Control time, rate and data volume traffic profiles.

HIGH CAPACITY AND RELIABILITY

Airtime fairness, standardized beamsteering, and MU-MIMO increase network capacity while automatic RF management monitors performance and optimizes the network to avoid interference. Detailed network statistics, utilization graphs, and integrated troubleshooting ensure service is always on.

©2024 Cambium Networks, Inc. 1 cambiumnetworks.com

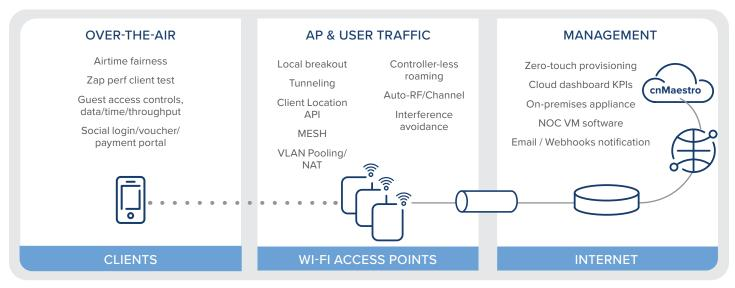


Access Point Spe	cifications	
	e410 (Hardware specs subject to change)	e600
US-FCC ISED Canada EU-ETSI ROW	CH 1–11, 36–64, 100–144, 149–165 CH 1–11, 36–64, 100–116, 149–165 CH 1–13, 36–64, 100–140 CH 1–13, 36–64, 100–144, 149–165 2400-2483.5 MHz, 5150-5850 MHz Individual country limitations apply Channels to be released later	CH 1–11, 36–64, 100–144, 149–165 CH 1–11, 36–64, 100–116, 149–165 CH 1–13, 36–64, 100–140 CH 1–13, 36–64, 100–144, 149–165 2400-2483.5 MHz, 5150-5850 MHz Individual country limitations apply
Radios	1 x 5 GHz radio (802.11 a/n/ac Wave 2), 2x2 1 x 2.4 GHz (802.11 b/g/n), 2X2 SU-MIMO / MU-MIMO: 2 streams	1 x 5 GHz radio (802.11 a/n/ac Wave 2), 4x4 1 x 2.4 GHz (802.11 b/g/n), 2x2 SU-MIMO / MU-MIMO: 4 streams
Wi-Fi	802.11 a/b/g/n/ac	802.11 a/b/g/n/ac
SSID Security	WPA2 (802.11i), WPA2 Enterprise (802.	1x/EAP), WPA PSK, Open
Max PHY Rate	2.4 GHz : 400 Mbps 5 GHz : 867 Mbps	2.4 GHz : 400 Mbps 5 GHz : 1733 Mbps
Ethernet	One IEEE Gigabit Ethernet auto sensing	Two IEEE Gigabit Ethernet auto sensing
USB Ports	-	1 USB 2.0 port
Antenna	Internal omni-directional 2.4 GHz: 5.24 dBi 5 GHz: 5.47 dBi	Internal omni-directional 2.4 GHz: 5.28 dBi 5 GHz: 6.11 dBi
Max EIRP	2.4 GHz : 29.50 dBm 5 GHz : 30 dBm (EIRP limited by country regulations)	2.4 GHz: 29.28 dBm 5 GHz: 34.11 dBm (EIRP limited by country regulations)
WLAN	256 clients per radio, 32 SSIDs (16 per radio) WPA-TKIP, WPA2 AES, 802.1x, 802.11w PMF	512 clients per radio, 32 SSIDs (16 per radio) WPA-TKIP, WPA2 AES, 802.1x, 802.11w PMF
Power	802.3af powered device Typical load: 9 W, Max: 11.5 W	802.3af or 802.3at powered device Typical load: 12 W, Max: 22 W 2.1 mm 12 VDC barrel connector
Mounting	Desktop, Wall, cieling tile mount - included T-bar mount 14 mm \times 24 mm \times 38 mm (0.55 in \times 0.94 in \times 1.5 in) Ceiling Tile mount included Kensington lock slot	Desktop, Wall, cieling tile mount - included T-bar mount 14 mm \times 24 mm \times 38 mm (0.55 in \times 0.94 in \times 1.5 in) Ceiling Tile mount included Kensington lock slot
Dimensions	180 mm x 180 mm x 42mm (7.09 in x 7.09 in x 1.65 in)	180 mm x 180 mm x 42mm (7.09 in x 7.09 in x 1.65 in)
Weight	384 g (0.85 lb)	400 g (0.88 lb)
LEDs	Single Tri-color LED (amber, blue, green)	Single Tri-color LED (amber, blue, green)
Ambient Operation Temperature	0°C to 50°C (32°F to 122°F)	0°C to 50°C (32°F to 122°F)
Storage Temperature	-40°C to 70°C (-40°C to 158°F)	-40°C to 70°C (-40°C to 158°F)
Humidity	95% RH non-condensing	95% RH non-condensing
MTBF	1.5m hours	1m hours
Certifications	Wi-Fi Alliance 802.11 a/b/g/n/ac, Passpoint 2.0 FCC, ETSI, CE, EN 60601-1-2, IEC62368 UL2043	Wi-Fi Alliance 802.11 a/b/g/n/ac, Passpoint 2.0 FCC, ETSI, CE, EN 60601-1-2, IEC62368 UL2043



Management

Adaptive cnPilot Network



Cambium cnMaestro uses a distributed intelligence architecture with a cloud-first cnMaestro management and edge-intelligent access points that self-optimize for the RF environment. cnMaestro and cnPilot access points provide automatic RF management and seamless roaming, with a cloud-first, multi-site management for up to 10,000 devices and hundreds of thousands of connected clients. cnMaestro delivers single pane-of-glass management for Cambium broadband fixed wireless, cnMatrix Ethernet switches, enterprise-grade Wi-Fi access points and service provider residential routers.

Interfaces	HTTP / HTTPS web interface, SSH, Telnet SNMP V1, V2, V3 Syslog, SNMP traps, NTP
Deployment	cnMaestro Cloud, cnMaestro on-premises, Standalone AP
Services	Monetized guest portal with design tools

Captive	Portal features hosted on cnMaestro:	
Portal	Design templates, customization tools	
	supports 3rd party external portal	
	RADIUS/LDAP/Click Through authentication	
	Active Directory, Google, Facebook, Office 365,	
	OAuth 2.0	
	Data Rate/Throughput limits, Time duration	
	Portal features hosted on the AP:	
	supports 3rd party external portal	
	supports 3rd party external portal RADIUS/LDAP/Click Through authentication	
Hotspot 2.0	RADIUS/LDAP/Click Through authentication	

Critical network resource monitor with SSID

Service

Availabilty

shutdown



WLAN And Network Specifications

Authentication Encryption	802.1x EAP-SIM/AKA/AKA'/FAST, EAP-PEAP, EAP-TTLS, EAP-TLS/MSCHAPv2, PEAPv0/ PEAPv1 MAC authentication to local database (on AP, on Controller) or external RADIUS. MAC auth fallback to guest portal
Scheduled WLAN	On/off by day, week, time of day
QoS	802.11e/WMM QoS. DSCP/ToS mapping
VLAN	802.11Q, max 4096
Fast Roaming	802.11r, OKC, cnMaestro assisted roam
Sticky Client	Enhanced roaming with thresholds
Mesh	Multi-hop (2), either band
Channel Selection	Auto RF: manual or automatic
APIs	RESTful management and statistics API Presence location API Splunk WebSocket integration, WebSocket

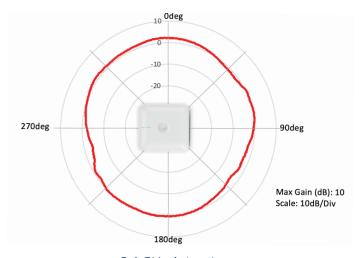
DNS, NAT, TCP connection log

Network	NAT, NAT logging firewall, DOS protection,
	L2/L3/DNS ACL, DHCP server, DHCP Relay
	option 82
	LLDP, IGMP v1, v2
	VLAN Pooling, RADIUS attribute VID
	VLAN per SSID, per user
	Wireless Intrusion Detection
Band Steer Load Balance	Yes
Tunnel	L2TPv2, L2GRE, PPPoE
Network and RF Management Tools	Out-of-band RF spectrum analysis, RF monitor with channel/noise/interference, wired and wireless remote packet capture, ZapD performance tool, rogue AP detection
Network and RF Management	Out-of-band RF spectrum analysis, RF monitor with channel/noise/interference, wired and wireless remote packet capture,

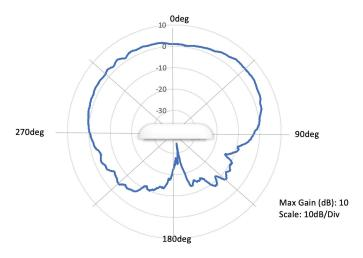
Standards	
Wi-Fi	VHT MCS rates, 16-QAM, 64-QAM, 256-QAM, HT20/40/80 MHz
Protocols	Transmit beamsteering, Airtime Fairness, Packet Aggregation (AMSDU, AMPDU) RIFS, STBC, LDPC, 802.11k, 802.11v
	MIMO Power Save, MRC, BPSK, QPSK, CCK, DSSS, OFDM. IEEE 802.11d/e/h/i/k/r/u/v



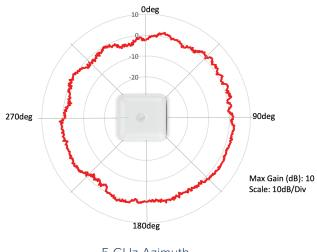
Antenna Patterns - e410



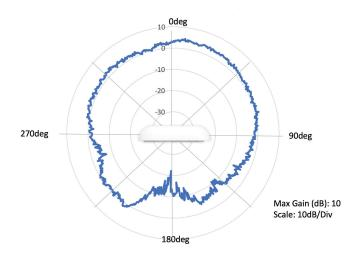
2.4 GHz Azimuth



2.4 GHz Elevation



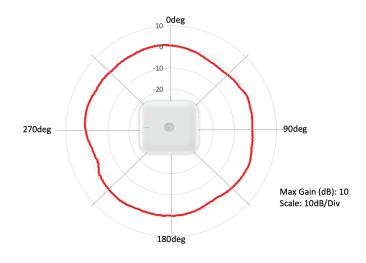
5 GHz Azimuth

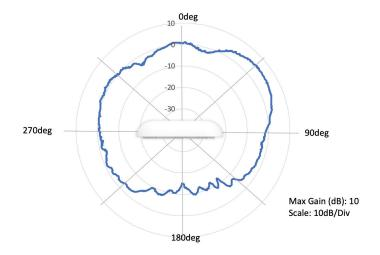


5 GHz Elevation



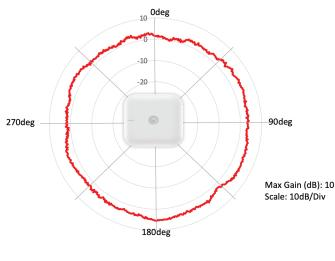
Antenna Patterns - e600

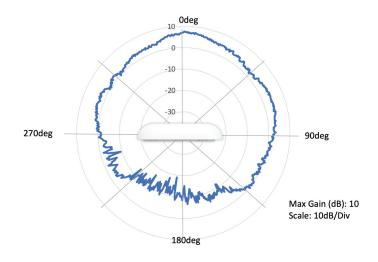




2.4 GHz Azimuth







5 GHz Azimuth

5 GHz Elevation





e410 Ordering Information

PL-E410X00B-US	cnPilot e410 Indoor (FCC) 802.11ac Wave 2, 2x2, AP
PL-E410X00B-EU	cnPilot e410 Indoor (EU) 802.11ac Wave 2, 2x2, AP
PL-E410X00B-RW	cnPilot e410 Indoor (ROW) 802.11ac Wave 2, 2x2, AP
PL-E410X00B-CA	cnPilot e410 Indoor (IC) 802.11ac Wave 2, 2x2, AP

e600	Ordering	Inform	ation
			~ ~

cood oracining in	The state of the s
PL-E600X00A-US	cnPilot e600 Indoor (FCC) 802.11ac Wave 2, 4x4, AP
PL-E600X00A-EU	cnPilot e600 Indoor (EU) 802.11ac Wave 2, 4x4, AP
PL-E600X00A-RW	cnPilot e600 Indoor (ROW) 802.11ac Wave 2, 4x4, AP
N000000L034A	Power supply, 30 W, 56 W, RJ45 – Gbps support. C5 AC port. AC line cord sold separately

Not all SKUs are available at first release. Consult your Cambium Networks distributor for country availability.

LIMITED WARRANTY

Cambium Networks cnPilot e410 and e600 are covered by a limited lifetime hardware warranty for a period of 5 years after point of sale.

ABOUT CAMBIUM NETWORKS

Cambium Networks enables service providers, enterprises, industrial organizations, and governments to deliver exceptional digital experiences, and device connectivity, with compelling economics. Our ONE Network platform simplifies management of Cambium Networks wired and wireless broadband and network edge technologies. Our customers can focus more resources on managing their business rather than the network. We make connectivity that just works.

cambiumnetworks.com

06122024