

QUICK LOOK:

Cambium Networks industry-leading 450 platform includes the all new PMP 450i and PTP 450i radios. The 450i product platform is the most scalable industrial-grade wireless broadband solution available.

- Ultra-wide band radios:
 5 GHz or 3 GHz
- Rugged metal enclosure
- 2x2 OFDM MIMO radio capable of up to 300 Mbps per sector



ULTRA-WIDE BAND RADIOS

Supports the entire band, whether in 5 GHz or 3 GHz. Advanced radio design improves transmit power and increases receive sensitivity.

RUGGED METAL ENCLOSURE

Designed to meet IP-66 and IP-67 standards to withstand harsh environments. Optional ATEX/ HAZLOC certified models available for hazardous deployments.

DYNAMIC INTERFERENCE FILTERING

Provides industryleading noise isolation for improved performance.

UPDATED FPGA AND SOC ARCHITECTURE

Triples the processing power compared to PMP 450.

MULTIFUNCTION AUX PORT

Allows for greater flexibility for deployment by adding a camera or other PoE directly.

INCREASE THROUGHPUT

Now capable of up to 300 Mbps per sector in a 40 MHz channel.

©2021 Cambium Networks, Ltd 1 cambiumnetworks.com



Product Produc						
Model Numbers		RoW	US	EU	No Encryption	ISED
E 011-	Connectorized	C050045B001B	C050045B003B	C050045B005B	C050045B007B	C050045B015B
5 GHz	Integrated	C050045B002B	C050045B004B	C050045B006B	C050045B008B	C050045B016B
3 GHz	Connectorized	C030045B001A	C030045B001A	-	C030045B003A	C030045B001A
	Integrated	C030045B002A	C030045B002A	-	C030045B004A	C030045B002A

Spectrum		
Channel Spacing	3 GHz: Customizable to 50 KHz	5 GHz: Configurable on 2.5 MHz increments
Frequency Range	3 GHz: 3300 - 3900 MHz	5 GHz: 4900 - 5925 MHz
Channel Width	5 MHz, 7 MHz, 10 MHz, 15 MHz,	5 MHz, 10 MHz, 15 MHz, 20 MHz, 30 MHz or 40 MHz

20 MHz, 30 MHz or 40 MHz

Specifications

Interface	
MAC (Media Access Control) Layer	Cambium Networks proprietary
Physical Layer	2x2 MIMO OFDM
Ethernet Interface	100/1000BaseT, full duplex, rate auto negotiated (802.3 compliant)
Protocols Used	IPv4, IPv6, UDP, TCP/IP, ICMP, Telnet, SNMP, HTTP, FTP
Network Management	IPv4/IPv6 (dual stack), HTTP, HTTPS, Telnet, FTP, SNMPv2c and v3, Cambium Networks cnMaestro™
мти	1700 bytes
VLAN	802.1ad (DVLAN Q-inQ), 802.1Q with 802.1p priority, dynamic port VID

Security	
Encryption	FIPS-197 128-bit AES, 256-bit AES (Requires Optional License)



Performance			
ARQ	Yes		
Modulation Levels (Adaptive)	MCS	Signal to Noise Required (SNR, in dB)	
2x	QPSK	10	
4x	16QAM	17	
6x	64QAM	24	
8x	256QAM	32	
Maximum Deployment Range	Up to 200 kilometers (124 miles) depending on configuration		
Latency	3 - 5 ms, typical		
GPS Synchronization	Yes, via Autosync (UGPS, CMM4 or CMM5)		
Quality of Service	Diffserve QoS		

Physical		
Antenna Connection		50 ohm, N-Type (Connectorized version only)
Surge Suppression (LPU fitted)		EN61000-4-5: 1.2us/50us, 500 V voltage waveform Recommended external surge suppressor: Cambium Networks Model # C000000L033A
Mean Time Between Failure		>40 Years
Dust and Water Ingress Protection Rating		IP67, IP66
Temperature / Humidity		-40°C to +75°C (-40°F to +167°F), 0-100% condensing
Weight	Connectorized	Approx. 2.0 kg (4.5 lbs)
	Integrated	Approx. 2.5 kg (5.5 lbs)
Wind Survival		322 km/h (200 mi/h)
Vibration		NEMA TS2 Section 2.1.9 and Section 2.2.3
Shock		NEMA TS2 Section 2.1.10 and Section 2.2.4
External Icing		NEMA 250-2003 Section 5.6
Dimensions (HxWxD)	Connectorized	26.0 x 13.4 x 6.4 cm (10.25" x 5.25" x 3.25")
	Integrated	31.0 x 31.0 x 6.4 cm (12" x 12" x 2.5")
Power Consumption		15 W typical, 18 W max, Using Aux port PoE for another device will increase power draw
Input Voltage		48-59 V DC, 802.3at compliant
Mounting		Wall or Pole mount with Cambium Networks Model # N000045L002A

©2021 Cambium Networks, Ltd 3 cambiumnetworks.com



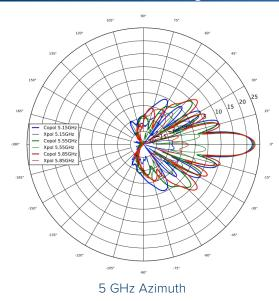
Link Budget			
	3 GHz	5 GHz	
Antenna Beam Width	17° azimuth for integrated antenna	10° azimuth for integrated antenna	
Antenna Gain	+19 dBi dual slant integrated, or external	+23 dBi H+V integrated, or external	
Maximum Transmit Power	+25 dBm (MIMO, Combined H+V)	+28 dBm (MIMO, Combined H+V) (may be limited by regulations)	
Maximum EIRP	+43 dBm combined output (may be limited by regulations)	+50 dBm combined output (may be limited by regulations)	
VSWR	1.5, Reflection Coefficient 0.2, Reflected Power 4%, Return Loss 14 dB		
Power Control	ATPC (Automatic Transmit Power Control) at system level, Backhaul slave implements ATPC (Future Software release)		

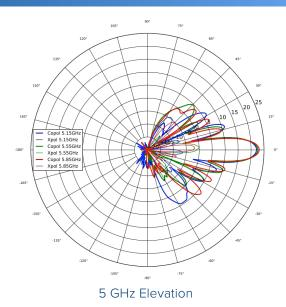
Certifications			
	3 GHz	5 GHz	
ISED Canada	109W-0028	109AO-50450I	
FCC ID	Z8H89FT0028	QWP-50450I	
CE	EN 302 326-2 v1.2.2	EN 301 893 v2.1.1	
		EN 302 502 v2.1.1	

©2021 Cambium Networks, Ltd 4 cambiumnetworks.com

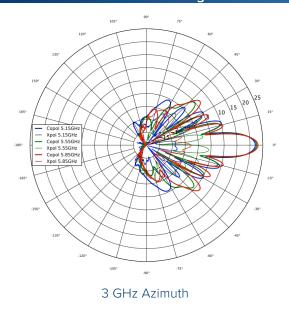


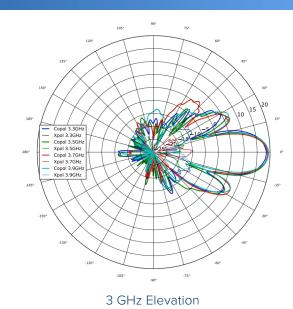
5 GHz Antenna Pattern for Integrated PTP 450i





3 GHz Antenna Pattern for Integrated PTP 450i





ABOUT CAMBIUM NETWORKS

Cambium Networks empowers millions of people with wireless connectivity worldwide. Its wireless portfolio is used by commercial and government network operators as well as broadband service providers to connect people, places and things. With a single network architecture spanning fixed wireless and Wi-Fi, Cambium Networks enables operators to achieve maximum performance with minimal spectrum. End-to-end cloud management transforms networks into dynamic environments that evolve to meet changing needs with minimal physical human intervention. Cambium Networks empowers a growing ecosystem of partners who design and deliver gigabit wireless solutions that just work.

cambiumnetworks.com

03112021